

Handbook for the Implementation of HPV Test of Cure for **Colposcopy Care in Alberta** September 15, 2022

HPV Test of Cure Implementation September 2022 Version 2.1



Table of Contents

	Upc	lates	3		
1.	Intr	oduction	ł		
2.	HPV Test of Cure Clinical Protocol				
3.	Inst	ructions on HPV Test of Cure Ordering and Submission	5		
3	.1.	Paper Requisition: Ordering and Submission	5		
3	.2.	Beaker Connect Care: Ordering and Submission7	7		
3	.3.	HPV Test of Cure Order Not Processed: Next Steps)		
4.	HP∖	/ ToC Patient Education Resource10)		
4	.1.	Patient Resource: Online)		
4	.2.	Patient Resource: Ordering process 10)		
5.	Mo	nitoring and Reporting13	3		
5	.1.	Results pn Paper Colposcopy Form	3		
5	.2.	Results in Connect Care Colposcopy Smart Form 14	1		
5	.3.	Results in Sunrise Clinical Manager (SCM)16	5		
6.	Con	nmunication with Primary Care Providers17	7		
6	.1.	Connect Care	7		
6	.1.	Clinics Not on Connect Care 18	3		
7.	Free	quently Asked Questions (FAQs)18	3		
8.	Con	tact Information19)		
	Appendix A: Colposcopy Clinics				
	Appendix B: Colposcopy HPV Test of Cure Discharge Letter				



Version Control Table

Version Number	Date Updated	Section updated/ New section added	Page #
Version 1	August 2022	Created document	All
Version 2	September 2022	Revised document based on stakeholder	All
		feedback	
Version 2.1	September 2022	Section 3.3 – HPV Test of Cure Order Not	9
		Processed: Next steps	
		Section 4.2 – Patient resource ordering	9
		process	
		Section 7 - FAQS	18



Alberta Cervical Cancer Screening Program

1. Introduction

The Human Papillomavirus (HPV) Test of Cure (ToC) intends to optimize colposcopy care pathways post high-grade (CIN 2/3) treatment, excluding glandular and invasive lesions. Beginning **September 15, 2022**, colposcopists will be able to use HPV testing as a risk stratification tool, to distinguish between patients who require further colposcopy care from those who would benefit from expedited discharge post high-grade (CIN 2/3) treatment. An economic evaluation in Alberta, Dr. Kopciuk et al., showed that HPV testing post high-grade (CIN 2/3) treatment (HPV ToC) is a cost-effective strategy.

Benefits, such as more effective and efficient colposcopy services, will result in improved patient experience, improved capacity and cost savings. Around 3,000 patients will be impacted annually, with most discharged from colposcopy care (due to negative HPV test and negative evaluation) and returned to primary care for annual cervical cancer screening.

2. HPV Test of Cure Clinical Protocol

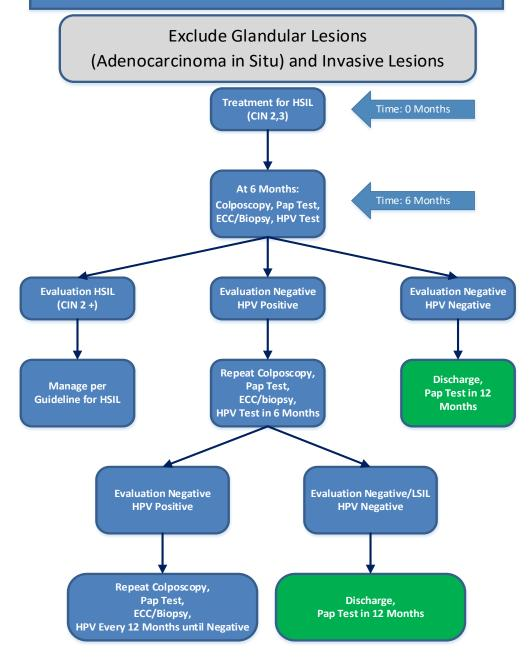
- 1. Following high-grade treatment, colposcopists will use HPV ToC to determine if the patient can be discharged. See *Figure 1: HPV Test of Cure Protocol*.
- 2. An HPV test, in conjunction with a colposcopic assessment (evaluation) will be conducted at 6 and/or 12 months post high-grade treatment.
- 3. Patients who receive a negative HPV result in conjunction with a negative colposcopy assessment (evaluation) will be discharged from colposcopy care to primary care for regular cervical cancer screening. Their referring or primary care provider should be notified of this via a letter.
- 4. If the patient's result is HPV positive (even with a negative evaluation), they will remain in colposcopy care until a subsequent HPV ToC indicates they are HPV negative. The next HPV ToC will be conducted in 6 months.
- 5. Patients with a positive colposcopy assessment (evaluation) will be retreated as per the guidelines for their evaluation.
- 6. HPV ToC can only be ordered by colposcopists.



Alberta Cervical Cancer Screening Program

Figure 1: HPV Test of Cure Protocol

Guidelines for the Follow-up of Previously Treated Cervical Intraepithelial Lesions (CIN 2, 3)





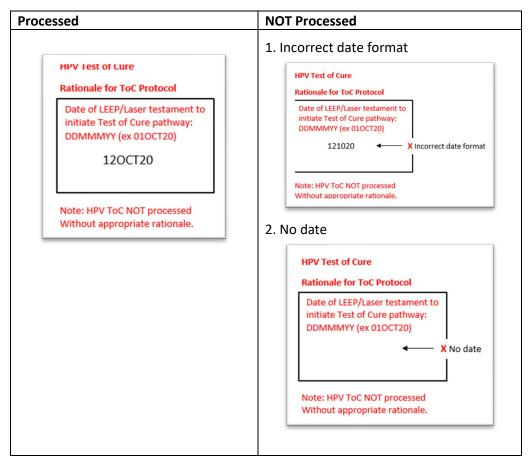
- 3. Instructions on HPV Test of Cure Ordering and Submission
 - 3.1. Paper Requisition: Ordering and Submission
 - 1. For clinics not operating in Connect Care, your clinic will receive a stamp from the labs via courier which would look like this:

PAPER REQ IMAGE:			
HPV Test of Cure			
Rationale for ToC Protocol			
Date of LEEP/Laser testament to initiate Test of Cure pathway: DDMMMYY (ex 010CT20)			
Note: HPV ToC NOT processed Without appropriate rationale.			

*If you need a stamp, contact information for your lab can be found in Section 8: Contact Information.

- 2. Stamp lab requisitions ONLY IF you are ordering an HPV ToC per the above algorithm. Please do NOT stamp lab requisitions otherwise.
- 3. After stamping the requisition, please make sure you fill out the information requested on the stamp. See instructions below:
 - a. Write the date of the LEEP/Laser treatment in the 'Rationale for Protocol' box in the format indicated, DDMMMYYY. If this date field is NOT completed, the HPV ToC order will not be processed by the lab. See Table 1: Example of how-to complete the stamp to request HPV Test of Cure.
 - b. If the HPV ToC order was not processed, see Section 3.3: HPV Test of Cure Order Not Processed: Next steps.

Table 1: Example of How-to Complete the Stamp to Request HPV Test of Cure



3.2. Beaker Connect Care: Ordering and Submission

- 1. Order gynecological cytology (Pap smear) as per usual practice.
- 2. In the order composer, click on the hyperlink to open the comment box as shown in *Figure 2: Connect Care Order Composer* below.



Alberta Cervical Cancer Screening Program

Figure 2: Connect Care - Order Composer

necological Cytology Cerv	ix	✓ <u>A</u> ccept	X Cance
Reference Links: Dy	naLIFE Guide to Lab Services APL Guide to Lab Services		,
Status: Norm	nal Standing Future		
Priority: Routi	ne 🔎 Routine STAT		
Class: Clinic	Collect Ollect Collect Unit Collect Third Party		
Specimen Type: Scrap	ings 🔎 Scrapings		
Specimen Source: Cervi	x O Cervix Vagina Vulva		
Submitter:	Q		
When was the patient's LMP?			
31/7/	2022		
Patient's gynecological history			
	+ Add		
Are menstrual cycles regular?			
Yes	No		
s patient currently bleeding?			
Yes	No		
Abnormal pap in past 5 years? Yes	No		
What was previous diagnosis			
	SC-H □ AIS ✔ HSIL □ MALIGNANCY □ OTHER		
HPV Immunization Series Com			
Yes			
Delay release to MyChart?			
Yes	No		
Comments: 🛉 Ad	id Comments		
Last Resulted: Order	#2609024		
Order	red: 5/8/22 11:12 AM		
Collec	tted: 5/8/22 11:12 AM		
Resulting Agency:	9		
Add-on: This p	rocedure does not allow add-ons		
Next Required		✓ <u>A</u> ccept	X Can

1. Type ".**HPV**" and choose HPVTOC (shown in *Figure 3: HPVTOC SmartPhrase in Connect Care SmartPhrases Options*) from the list of available SmartPhrases:

Figure 3: HPVTOC SmartPhrase in Connect Care SmartPhrases Options

Name	Description
☆ нрутос	Phrase to be used when ordering Gyn Cytology after colposcopy pat
	HPV Insufficient/Indeterminate (High Risk Panel by Transcription
☆ HPVNEG	HPV Negative (High Risk Panel by Transcription Mediated Amplifica
☆ HPVPOS	HPV Positive (High Risk Panel by Transcription Mediated Amplifica

1. The HPVTOC SmartPhrase will show the date of the last treatment procedure if it was documented within Connect Care, along with a request to add HPV ToC during accession (as shown in *Figure 4: HPV Test of Cure Ordering in Connect Care*).

Figure 4: HPV Test of Cure Ordering in Connect Care

Comments:				
		Colposcopy treatment procedure (LEEP, Laser or Excision) performed on 26/7/2022.		
	~	Please order HPV ToC when accessioning.		
Last Resulted:		Order #2609024 Ordered: 5/8/22 11:12 AM		~
Next Required			✓ <u>A</u> ccept	X <u>C</u> ancel

- 2. If the procedure was not documented in Connect Care or does not show up when you type in the smartphrase, type in the treatment type and the date that it was performed (this is needed for the lab to process the HPV request; if this is not entered the lab will not process the HPV ToC order).
- 3. Click Accept and sign the order.

3.3. HPV Test of Cure Order Not Processed: Next Steps

HPV ToC will not be processed if the date of LEEP/Laser is not included on the requisition.

Next Steps:

- 1. HPV ToC orders without a LEEP/Laser treatment date will be tagged as a minor deficiency and sent to the laboratory resolution bench.
- 2. Labs will contact the ordering location according to the information provided on the requisition to fix the HPV ToC requisition order. During this time (2 business days from the time issue was found) both Pap and HPV ToC requests will not be processed.
- 3. After this period, if the HPV ToC has not been rectified, only the Pap will be processed as a regular colposcopy cytology Pap.
- 4. An HPV ToC not processed message will appear in the Connect Care result as shown in *Figure 5: HPV Test of Cure Not Processed Result on Connect Care.*
- 5. Samples will be held for 30 days after their receipt date. Colposcopist/clinic staff can correct the HPV ToC requisition during this time.
- 6. If the HPV ToC is not resolved after 30 days, the sample will have to be recollected.

Figure 5: HPV Test of Cure Not Processed Result on Connect Care

Gynecological Cytology Cervix: DYG22-000033 Order: 2824317
Collected 8/9/2022 12:01 Status: Final result Visible to patient: No (not released)
0 Result Notes
Component Interpretation Negative for intraepithelial lesion or malignancy (NIL) Electronically signed by Benjamin Alexander Adam, MD on 9/9/2022 at 1428 Comments: HPV ToC not processed. LEEP/Laser treatment date not provided. Please contact Dynalife Cytology ASAP at 780-451-3702 ext 3252. Specimens are discarded 30 days after the receipt date.
Recommended Fol- Follow-up as clinically indicated low-Up
Specimen Adequacy Satisfactory for evaluation
Endocervical/Transformation zone component present
Clinical Information Please order HPV ToC when accessioning.
LMP 21/8/2022
Disclaimer This is a screening test. You may need to modify the recommendation based on your clinical assessment and judgement. Please refer to ACCSP/TOP Clinical Practice Guidelines at actt.albertadoctors.org/CPGs/Lists/CPGDocumentList/Cervical-Cancer- Screening-CPG.pdf For other provinces and territories, follow respective Cervical Cancer Screening Guidelines.
Resulting Agency EDM DLH LAB
Specimen Collected: 08/09/22 12:01 Last Resulted: 09/09/22 14:29

4. HPV ToC Patient Education Resource

4.1. Patient Resource: Online

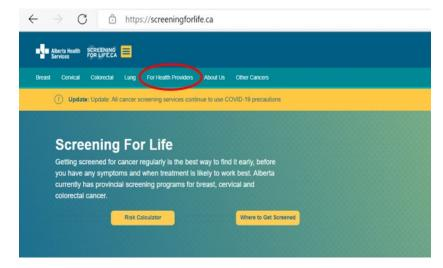
An HPV ToC patient education resource is available as a downloadable PDF on the screening for life website <u>here</u>.

4.2. Patient Resource: Ordering Process

The following steps will show you how to order the HPV ToC patient resource for your clinic:

1) Go to ScreeningForLife.ca





2) Go to the For Health Providers dropdown menu and click on Order Resources Now



3) Click on *Catalogue* at the top then click on *Cervical Screening* on the next page



Welcome to the Cancer Screening Programs resource order page! We offer a variety of free resources and tools on breast, cervical and colorectal cancer screening for Albertans

TO GET STARTED, CLICK ON THE CATALOGUE MENU OPTION ABOVE.



Favourite Items

4) The first resource listed is the new patient *HPV Test of Cure* resource for you to order. It comes as a package of 50 tear away pages. Click *Add to Cart* once you have determined how many you would like to order. Proceed to *Checkout* once you are ready to order.



5) When filling in your clinic's information, the *Ship To* field must say **PUBLIC*. The *Shipping* and *Add to Address Book* buttons do not work properly so no need to click them.

Ship To *	Location Name *	
*PUBLIC	E	
Attention Name *		
Address 1 *	Address 2	
1		
City *	Country *	
с	Canada	~
Postal Code *	Province *	
T	Alberta	~
Note		



6) After you have filled in your clinics information and entered how many packets of 50 your clinic requires, you can *Place Order* and the resources will be shipped to your clinic once they have been printed.


	ITEM NUMBER / DESCRIPTION	UOD	QUANTITY	TOTAL QTY	ACTION				
	1223739 HPV Test of Cure/								
		50 / PD	1	50					
•	Bill Te: 101.0002.71554000066	Est. Shipping Date *: 9/7/2022	0 In	Stock					
			1	50					
	Update Order Delete Selected Lines								
* The shipping date may change once your order is placed.									
Item Number(s) appearing in 100 on this page are currently out of stock									
Back	Back to Catalogue Cancel Order Place Order								

5. Monitoring and Reporting

The HPV ToC project is part of the reporting for the AHS' Sustainability Project Office and Improving Health Outcomes Together (iHOT). As such, the ACCSP will be collecting data at various points throughout the project, such as order and results. Hence, accurate data input is very important. The following are instructions to help with data collection:

5.1. Results on Paper Colposcopy Form

If you are using the paper colposcopy form to submit data to the ACCSP, please make sure you are using the most current version of the colposcopy form (current version as of July 19, 2022, should have "21162(2022-03)" printed in the lower left corner). If you do not have this form, please contact the ACCSP. Please enter the HPV ToC results in the *Final Diagnosis* section.



5.2. Results in Connect Care Colposcopy Smart Form

If you are using Connect Care to enter in the colposcopic examination result information for the HPV ToC results, please use these fields in your encounter entry.



Figure 7: Entering HPV ToC Results in Connect Care

Colposcopy Results Colposcopy Final Diagnosis Results				
Colposcopy Final Diagnosis & Recommenda Colposcopy Date: 20/4/2022		gy/Cytology repor	t on Sidebar 🖉	Help? a
Final Diagnosis				
Cervix Vagina Vulva Endo	metrium HPV (ToC)			
LSIL HSIL Negative NIL - HPV Only Condylon	na SIL Ungualified Al	S		
Microinvasion Malignant Other				
HPV (ToC) Negative Positive Recommendation(s)			-	
Discharge from Colposcopy - Screening Cytology	Laser	Excision Vulva		
Discharge from Colposcopy - No Routine Screening	LEEP	Hysterectomy		
Refer to Gyn Oncology	LEEP Conization	QA Review		
Repeat Colposcopy 2-3 Months Post-partum	Cold Knife Conization	Other		
Repeat Colposcopy				
Follow-up Action				
Colposcopy clinic will book the follow-up appo	intment/procedure for thi	s patient.		
Colposcopy clinic will refer the pat	tient to Gyn Oncology.			
Book appointment for Pap test at 36 months at your Clinical Practice Gu		d. Refer to TOP		
Book appointment for Pap test at 12 months at your Clinical Practice Gu	office/clinic recommende idelines.	d. Refer to TOP		
Other (comme	nt)			
Click to sign form Recommendations made by:	le Now]	
✓ Close × Cancel				



5.3. Results in Sunrise Clinical Manager (SCM)

If you are using SCM to enter in the colposcopic examination result information for the HPV ToC results, please use these fields in your data entry as shown in *Figure 8: Entering HPV Test of Cure Results in SCM*.

Figure 8: Entering HPV Test of Cure Results in SCM

nal Diagnosis	
HPV Test of Cure (ToC)	
Negative for intraepithelial lesion	n
NIL-HPV only	
Condyloma	
LSIL	
SIL unqualified	
HSIL	
AIS	
Microinvasion	
Hyperplasia	
Malignant	
VIN	
VAIN	
Final Diagnosis HPV ToC	
Negative	
Positive	
nal Diagnosis VIN	-
o Valid Values to Display	
nal Diagnosis VAIN	
o Valid Values to Display	



6. Communication with Primary Care Providers

6.1. Connect Care

Smart phrases have been created in Connect Care to facilitate communication with primary healthcare providers (see Figure 9: HPV ToC Discharge Letter to Referring Primary Healthcare Provider in Connect Care).

This HPV ToC discharge letter template is only available if the patient has been discharged and the HPV ToC result is recorded as negative. In this case, the letter template with the QR code will be added automatically.

Otherwise, if a patient has been discharged with no HPV results, then no HPV ToC information or QR code will show up on the letter template.

Figure 9: HPV ToC Discharge Letter to Referring Primary Healthcare Provider in Connect Care

Thank you for referring Louanne to colposcopy clinic. This letter will update your records and determine further actions required, if any. Louanne was seen at RAH Lois Hole Hospital for Women Colposcopy Clinic on 5/8/2022.					
Last Filed Cervical Cancer Screening					
Final Diagnosis Cervix	Negative				
Final Diagnosis HPV (Test of Cure)	Negative				
Follow-up Recommendation	Discharge from Colposcopy - Screening Cytology				
Follow-up Details	Book appointment for Pap test at 12 months at				
	your office/clinic recommended. Refer to TOP				
	Clinical Practice Guidelines.				
Provider Name	Simrit Kaur Brar, MD				
Provider Signed Date/Time	6/9/2022 11:14 AM				
Please access Netcare to view Louanne's colposcopy history. Louanne is being discharged from colposcopy for follow-up in primary care, her next Pap test is due 6/9/2023 Louanne requires continued cervical screening as per <u>Clinical Practice Guidelines (CPGs</u>) If any related or new abnormalities develop, we would be happy to see her again.					
To learn more about HPV Test of Cure, go to healthcare providers page on					
Please contact me if you have any questions regarding Louanne's care.					
Sincerery,					



6.2. Clinics not on Connect Care

Clinics not currently on Connect Care can use *Appendix B: Colposcopy HPV Test of Cure Discharge Letter* as a letter template to send primary healthcare providers when discharging patients back into their care.

7. Frequently Asked Questions (FAQs)

When can I start using the HPV ToC protocol?

• Colposcopists can begin ordering the HPV ToC on Thursday, September 15, 2022.

Can I order the HPV ToC for ALL my patients?

• No, only patients who meet the <u>protocol</u> (*Figure 1: HPV Test of Cure Protocol*) should have the HPV ToC ordered.

Who can use the HPV ToC protocol?

• Only colposcopists can order the HPV ToC test. If an HPV ToC is submitted by a physician who is not performing colposcopy, it will not be processed by labs.

Can I order the HPV ToC for patients that have been treated for adenocarcinoma in situ?

• As per the <u>protocol</u> (*Figure 1: HPV Test of Cure Protocol*), only patients treated for highgrade lesions meet the eligibility for HPV ToC.

Can I order the HPV ToC without a cytology Pap?

• No, at this time all HPV ToC orders <u>MUST</u> be made with a cytology Pap.

Would I require a special HPV swab?

• No, the test will not require a special HPV swab, you just need to order the HPV ToC with the cytology.

What are the anticipated outcomes expected from the new HPV ToC process?

- Improved patient experience.
- Fewer appointments required to complete the assessment, treatment and follow-up colposcopy cycle.
- Risk stratification tool for colposcopists to help distinguish women who require discharge or further care.

The HPV ToC I submitted was not processed and/or was rejected by the labs. Why?

- Could be due to various factors including not providing the date of LEEP/laser treatment or the date is listed incorrectly.
- If you believe you followed the protocol correctly, please contact your respective lab using the contact information found in *Section 8: Contact Information*.

Alberta Health Services Screening Program

What is the 'catch up' window for HPV ToC regarding patients that present late for their post LEEP follow-up or have been seen 2 or more times post LEEP?

• Must have had a LEEP/Laser as per the protocol.

Can primary healthcare providers refer previously treated high-grade patients that have been discharged from colposcopy for HPV ToC?

• No, the HPV ToC is only for patients currently being managed in colposcopy. See protocol.

What metrics will the ACCSP and Improving Health Outcomes Together (IHOT) be tracking during this project?

- Number of tests ordered.
- How often practice aligned with protocol.
- Test results.
- Wait times.
- Patient outcomes.

How do I submit the HPV ToC to the lab?

• See Section 3.0 Instructions on HPV Test of Cure Ordering and Submission for specific instructions.

For more information on Connect Care Colposcopy Episodes, Workflow and Results go to <u>CMIO Colposcopy Manual (albertahealthservices.ca)</u>.

8. Contact Information

Colposcopy contacts:

Dr. Sarah Glaze: Sarah.Glaze@albertahealthservices.ca

Dr. Janelle Sabourin: Jeanelle.Sabourin@albertahealthservices.ca

Dr. Tiffany Wells: <u>Tiffany.Wells@albertahealthservices.ca</u>

Laboratory contacts:

Dynalife: Jacqueline Carter at (780) 451-3702 ext. 3207.

Alberta Precision Labs: Leah Schultz at (403) 770-3262.

Connect Care Beaker contact:

For any HPV Test of Cure issues in Connect Care: Colleen Gates at (403) 910-3189.

Alberta Cervical Cancer Screening Program

Se-Inyenede Onobrakpor (Program Coordinator) at <u>ACCSP@ahs.ca</u> or (403) 910-6402.



Alberta Cervical Cancer Screening Program

Appendix A: Colposcopy Clinics

North Zone			
Colposcopy Clinic Name	Location	Connect Care	Require Stamp
Bonnyville Healthcare Centre	Bonnyville	Wave 7 – November 5, 2023	
Dr. Alina Kaznacheyeva			
Cold Lake Healthcare Centre	Cold Lake	Wave 7 – November 5, 2023	
Dr. Atossa Mahdavi			
Cross Cancer Institute (CCI)	Edmonton	Wave 5 – November 6, 2022	
Dr. Jeanelle Sabourin	• Dr. De	rek Fraser	
Dr. Amanda Romanovsky	Dr. Valerie Capstick		
Dr. Martine Roy	Dr. Nan Schuurman		
Dr. Christa Aubrey	• Dr. He	len Steed	
• Dr. Sophie Pin (STCH & RAH)			
Ross Creek Medical Centre	Fort Saskatchewan		~
Dr. Adel Abdulhafid			
Dr. Apantaku, Olubukola	Red Deer		
Dr. Cassis, Irene	Red Deer		~
Dr. Cham, Christopher	Red Deer		~
Summit Centre	St. Albert		\checkmark
Dr. Eva DeDoming			
Dr. Lukwinski, Angelina	Red Deer		~
Dr. Oyewole, Olusegun	Fort Saskatchewan		~
Dr. Pink, Phillip	Red Deer		
Dr. Whitford, Amber	Red Deer		✓
Dr. Wiebe, Kevin	Red Deer		~
Grande Prairie Cancer Center	Grande Prairie	✓	
Dr. Modupe Omole	• Dr. Dr	ew Barreth	
Dr. Laura Cano	• Dr. Ch	rista Delacruz	1
Grey Nuns Community Hospital	Edmonton	✓	
Dr. Thomas Corbett		1	1
Lloydminster Women's Clinic	Lloydminster		 ✓
Dr. Musbah Abourhamra	• Dr. Tu	ria Elghdewi	1
Misericordia Hospital (MH)	Edmonton	✓	
• Dr. Amanda Kim	• Dr. As	hley Fyfe-Brown (RAH & STCH)	
• Dr. Tiffany Wells (RAH)	1	1	
Northern Lights Regional Health Center	Fort McMurray	Wave 7 – November 5, 2023	~
Dr. Young Phiri			
Royal Alexandra Hospital (RAH)	Edmonton	 ✓ 	

HPV Test of Cure Implementation September 2022 Version 2.1



• Dr. Ashley Fyfe-Brown (STCH &	MH) • Dr. Jin:	gwei Wang (STCH)			
Dr. Dan Hodges (STCH) Dr. Sophia Pin (STCH & CCI)					
 Dr. Gulnaz Jiwa (STCH) 					
Strathcona Community Hospital	Sherwood Park				
(STCH)		•			
Dr. Ashley Fyfe-Brown (RAH & I	vlH) ● Dr. Jin	gwei Wang (RAH)	1		
• Dr. Dan Hodges (RAH)	• Dr. Sophia Pin (RAH & CCI)				
• Dr. Gulnaz Jiwa (RAH)					
Wetaskiwin Hospital	Wetaskiwin	Wave 5 – November 6, 2022	~		
Dr. Mohammed Badawi					
South Zone					
Colposcopy Clinic Name	Location	Connect Care	Require Stamp		
Canmore Hospital	Canmore	 			
Dr. Lisa Teitelbaum	• Dr. Kat	trina Krakowski			
Dr. Christine Osborne					
Chinook Regional Hospital	Lethbridge	Wave 7 – November 5, 2023	 		
Dr. Sara Wozney	Dr. Tara Daley				
Dr. Jaye Malach	Dr. Jer	inifer Galdon			
• Dr. Yurui Gu					
Wild Rose Medical Clinic	High River		 Image: A start of the start of		
Dr. Karen Bailey	• Dr. Ha	rry Mueller	1		
Dr. Cenaiko, David	Calgary		✓		
Dr. Murphy, Magnus	Calgary		✓		
Medicine Hat Regional Hospital	Medicine Hat	Wave 7 – November 5, 2023	\checkmark		
Dr. Duncan McCubbin	1	stin Hoffman			
Women's Health Clinic	Calgary	Wave 5 – November 6, 2022	\checkmark		
Dr. Jaelene Mannerfeldt	,	Inne Leung			
Dr. Paul Henning		an Hauck			
Dr. Susan Baranowski		Dr. Gail Lam			
Dr. Charlene Lyndon					
Dr. Jill Nation	Dr. Albert Rosengarten				
Dr. Sheila Caddy					
Dr. Sarah Glaze		mela Chu			
Dr. Prafull Ghatage	• Dr. Me	eriah Fahey			



Appendix B: Colposcopy HPV Test of Cure Discharge Letter

Date:

Colposcopy Clinic Name / Address

Patient Information

Name: Birthdate: Sex: ACB#: Alberta PHN #: Age:

Referring Physician: [Name]

Thank you for referring the above patient to our clinic [Colposcopy Clinic].

Initial assessment was [Result Type] on [Date].

Patient treated with LEEP/LASER on [Date].

Post LEEP/LASER assessment and HPV ToC were negative.

[Patient name] is being discharged from [Colposcopy Clinic] for follow-up in primary care. Next Pap test is due [Date].

[Patient name] requires continued cervical screening as per Clinical Practice Guidelines (CPGs). If any related or new abnormalities develop, we would be happy to see [Patient name] again.

To learn more about HPV Test of Cure, go to healthcare providers page on screeningforlife/healthcareproviders or scan the QR code below.



Please contact me if you have any questions regarding [Patient name] care.

Sincerely,

[Colposcopist's Name]

This report is disclosed to the providers copied per HIAs 35(f)(b) for continuing care and is privileged and confidential. If you received it in error, please phone the Colposcopy Clinic.